Virtual Machine Monitors

Luca Abeni luca.abeni@santannapisa.it

June 13, 2019

Virtual Machines

- Virtual Machine: efficient, isolated duplicate of a physical machine
 - Execution environment essentially identical to the physical machine
 - Programs only see a small decrease in speed
 - A "monitor" or "hypervisor" is in full control of physical resources
- Programs running in a VM should not see differences respect to real hw
- Virtualization should be efficient
- Programs should not be able to access resources outside of the VM

VMs and OSs

- How is an OS related to Virtual Machines?
 - The OS should provide support for the Virtual Machine Monitor / hypervisor
 - The OS *could* be optimized to run inside a VM
- OS suport for virtualization (as host or as guest)
 - Impact on resource management
 - Impact on the exposed features
 - Impact on the I/O devices support
- Impact on the OS architecture?
 - Host: type-I hypervisors, μ -kernel systems
 - Guest: library OSs, unikernels, vertically structured OSs

CPU Virtualization

- First idea: simulate the CPU hw in software
 - Software implementation of an abstract machine implementing the fetch-decode-execute-(write) cycle
 - Fails the efficency requirement!!!
- Other idea: directly execute the virtualized instructions on the CPU
 - Virtual ISA: exact copy of the host ISA
 - Might fail the third (VMM is in control) requirement
 - Limited to unprivileged instructions (with VMM executing at a high privilege level)
 - What to do for privileged instructions?

Advanced Operating Systems

Virtualizable CPU Architectures

- The monitor should be able to "intercept" some machine instructions
 - Some kind of trap / exception / software interrupt must be generated
 - Not always possible (think about x86 ring 0)
- The CPU must provide some support for full virtualization
 - "More than supervisor" mode \rightarrow hypervisor mode
 - Introduce two operating modes: "root mode" and "non-root mode"; non-root mode can only modify a shadow copy of the CPU privileged state

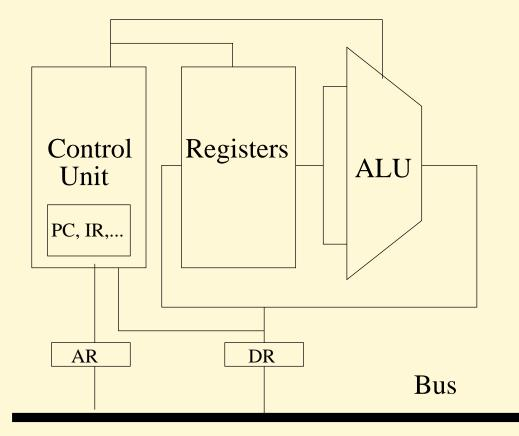
OSs for Virtualizable Architectures

- Virtualizable ISA: how to use it?
 - VMM or hypervisor responsible for managing VMs and other resources
 - Re-invent an OS, or using an existing one?
- OS support for hypervisors
 - Hosted hypervisor
 - Dom0
 - ...
- Difference between a hypervisor and a μ -kernel???
 - Are we reinventing an old idea?

ParaVirtualization

- So, CPU virtualization can be easy and efficient
 - Provided that the ISA is virtualizable
 - Provided host OS support / hypervisor
- What about I/O devices?
 - Virtualizing real hardware can be complex and inefficient
 - Idea: device passthrough
 - Other possibility: paravirtulization
- Paravirtualization: the guest knows that it is running in a VM
 - Memory buffers can be (securely) shared between guest and host

Example of (Toy) CPU

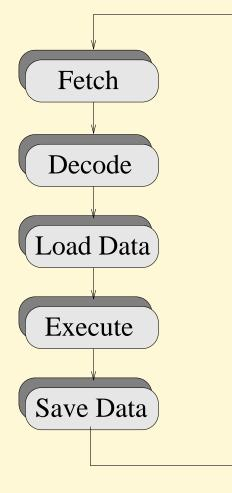


- Toy CPU: just an example with many simplifications
- Modern (real) CPUs are much more complex!
 - Pipeline
 - Parallel execution

CPUs, Programs, & Friends

- $CPU \rightarrow executes \ programs$
 - Stored in main memory
 - Use data from main memory
- Program: formal description of an algorithm
 - Using a programming language
- Sequence of machine instructions
 - Actions having effects on some objects
 - "Object": data stored in main memory
- Instance of program in execution: sequence of actions on objects
 - Example: int mcd(int a, int b) and its execution

Executing a Program



 CPU: cyclical execution (fetch / decode / load / execute / save)

- Machine instructions are executed (mainly) sequentially
- Machine designed to execute its own language!
 - Machine Language

Physical Machines...

- Computer: (physical) machine designed to execute programs
- Every machine executes programs written in its own language
- Relationship between machine and language
 - A machine has its own language (the language it can parse and execute)
 - A language can be "understood" (parsed and executed) by multiple different machines
- Program execution: (infinite) cycle fetch/decode/load/execute/save
 - CPU: hw implementation of this cycle

...And Abstract Machines!

- The fetch/decode/load/execute/save cycle can be implemented in hw or in sw...
- Software Implementation: Abstract Machine
 - Algoritmhms and data structures used to store and execute programs
- Once upon a time referred as "Virtual Machine"
 - Today, the term "Virtual Machine" (VM) is used with a slightly different meaning

Abstract Machines and Languages

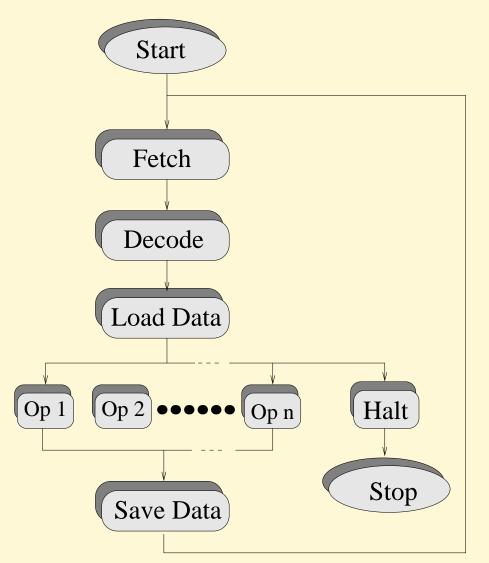
- Similarly to physical machines (CPUs), each abstract machine has its own machine language
 - Machine language for a CPU: sequence of 0 / 1
 - Assembly makes it more readable
 - Abstract machines generally have higher level machine languages (C, Java, etc...)
- $\mathcal{M}_{\mathcal{L}}$: abstract machine understanding language \mathcal{L}
 - \mathcal{L} is the *machine language* of $\mathcal{M}_{\mathcal{L}}$
 - Program: sequence of instructions written in \mathcal{L}
- $\mathcal{M}_{\mathcal{L}}$ is just a possibile way to describe \mathcal{L}

Abstract Machines Behaviour

- To execute a program written in \mathcal{L} , $\mathcal{M}_{\mathcal{L}}$ has to:
 - 1. Execute some "elementary operations"
 - In hw, ALU
 - 2. Manage the execution flow
 - Execution is not only sequential (jumps, loops, etc...)
 - In hw, PC handling
 - 3. Move data from / to memory
 - Addressing modes, ...
 - 4. Take care of memory management
 - Dynamic allocation, stack management, etc...

Advanced Operating Systems

Abstract Machine Example



- Execution cycle: very similar to a CPU...
- ... But it is implemented in software!

Advanced Operating Systems

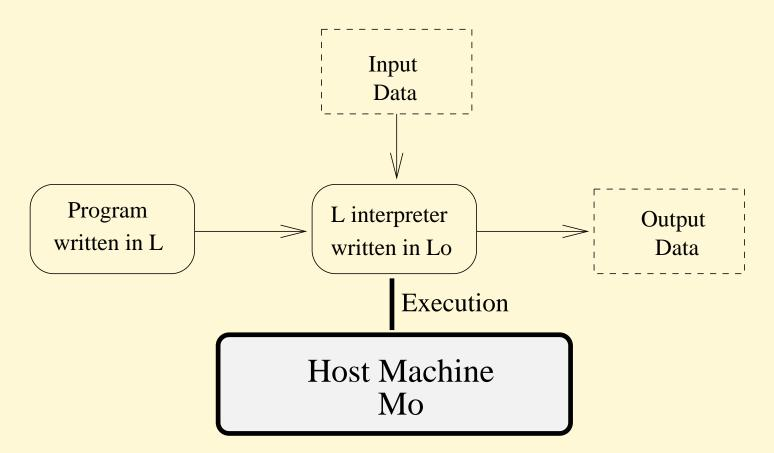
Implementing a Language

- $\mathcal{M}_{\mathcal{L}}$ undestands its machine language \mathcal{L}
 - One single machine language per abstract machine
- \mathcal{L} can be executed by multiple different abstract machines
 - Might differ in implementation, data structures, ...
- Implementation of language \mathcal{L} : abstract machine $\mathcal{M}_{\mathcal{L}}$ that understands programs written in language \mathcal{L}
 - Implementation in hw, sw, firmware, ...

Software Implementation

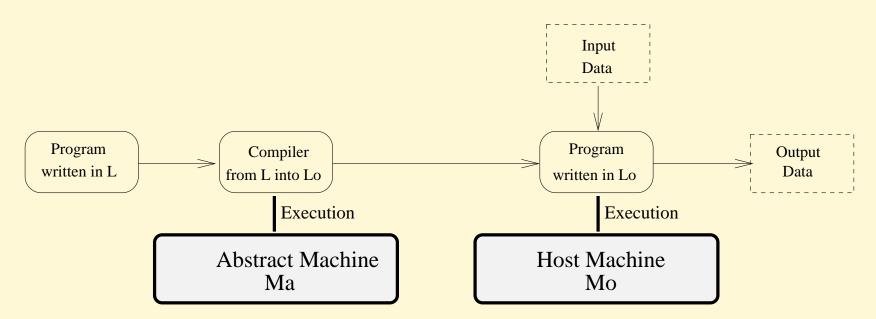
- $\mathcal{M}_{\mathcal{L}}$ in software (can execute programs written in \mathcal{L})
- Executes on a Host Machine Mo_{Lo} (having machine language Lo)
- Two possible implementations: *interpreter* or *compiler*
 - Interpreter: program written in Lo that understands and executes L
 - Implements the fetch/decode/load/exec/save cycle
 - Compiler: program translating other programs from \mathcal{L} to $\mathcal{L}o$

Pure Interpreters



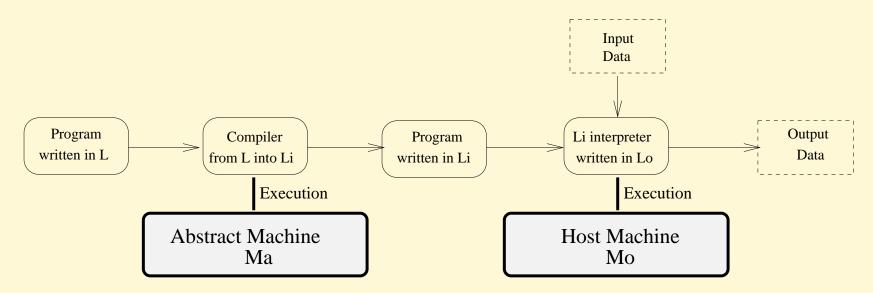
- Interpreter: program written in $\mathcal{L}o$ (executes on $\mathcal{M}o_{\mathcal{L}o}$) understanding programs written in \mathcal{L}
- Translates $\mathcal{L}o$ in \mathcal{L} "instruction by instruction"

Pure Compilers



- Translates the whole program from L to Lo before executing it
- Translation performed by a dedicated program, the Compiler
 - Compiler: not necessarely written in *Lo*
 - Can execute on an abstract machine *Ma* different from *Mo_{Lo}*

Hybrid Implementation



- Not a pure compiler nor a pure interpreter
- Compiler translate in an *intermediate language Li*
- Interpreter executes on $\mathcal{M}o_{\mathcal{L}o}$ programs written in $\mathcal{L}i$
 - Java: compiler \rightarrow bytecode, then JVM
 - C: compiler generally produces code that needs SO and runtime to execute

CPU Emulators

- CPU Emulator: software implementation of the fetch/decode/load/exec/save cycle
 - Can be an interpreter, some sort of compiler, or a hybrid implementation
 - Different complexity / performance / flexibility trade-offs depending on the implementation strategy
- Performance penalty respect to direct execution on the emulated CPU
- Allows to emulate target CPU architectures different from the host CPU architecture
 - \mathcal{L} and $\mathcal{L}o$ can be different
 - No constraints on the emulated or host ISA

Interpreting CPU Instructions

- Simplest CPU emulator: software cycle interpreting CPU instructions
 - Read CPU instructions one by one ← according to the syntax defined in ISA manuals
 - Machine language instructions can have fixed size (RISC) or variable size (x86, ...)
 - Decode and execute (eventually loading or saving data) modifying the emulator's state
- Can be easily implemented reading the CPU documentation
- Example: Bochs (http://bochs.sf.net)

Compiling Blocks of CPU Instructions

- Compiler-based approach: just-in-time translation of CPU instructions from *L* to *Lo*
 - More complex than a CPU interpreter, but can provide better performance
 - Example: loop translated 1 time and then execute multiple times at near-native speed
- Additional issues with self-modifying code and similar...
- Example: qemu
 - Contains a "Tiny Code Generator" (TCG) \rightarrow sort of simple compiler

Qemu TCG

- Compile a "Translation Block" (TB) when needed, and then execute compiled instructions
- Different "backends" for each supported host architecture (host language $\mathcal{L}o$)
 - Convert machine instructions of *L* into "TCG instructions"
- Different "frontends" for each supported target (language L)
 - Convert TCG instructions into machine instructions of *Lo*
- Issues: identify TBs, invalidate them when needed, etc...

CPU Virtualization

- Instead of emulating a CPU implementing $\mathcal{M}_{\mathcal{L}}$ in software, execute target instructions in the host
 - This implies $\mathcal{L} == \mathcal{L}o!!!$
- How can the monitor be in control of physical resources?
 - If the guest has control of the virtual machine...
 - ...It risks to have full control of the physical machine too!!!
- Only some of the guest instructions can be directly executed on the host CPU
 - Which ones? User application (low privilege level) for sure...

The Monitor / Hypervisor

- The Virtual Machine Monitor (VMM) must be in control of physical resources (requirement 3)
 - It manages Virtual Machines like an OS kernel manages processes
 - Virtual Machine: contains user code (unprivileged instructions) and (guest) OS kernel
- OS Kernel: runs in supervisor mode \rightarrow supervisor for user code (user processes)
- VMM: supervises both user code and OS kernels \rightarrow supervisor of supervisors \Rightarrow Hypervisor!!!
 - How does it work?
 - Mechanisms to control the execution of OS kernel code (privileged instructions)?

Advanced Operating Systems

Direct Execution of Untrusted Guest Code

- Some instructions cannot be executed
 - Which ones? We need a formal definition...
 - When the guest tries to execute these instructions, the hypervisor / VMM must intercept them
- OS kernels have similar issues
 - When user code tries to execute a privileged instruction, an exception fires \rightarrow the kernel handles it
 - Simple concept: user code cannot execute privileged instructions
- Can something similar be done for CPU virtualization?

Advanced Operating Systems

Guest Code at Low Privilege Level

- Idea: execute the guest with a low privilege level
 - Intel x86: ring 3
- Hypervisor / VMM at high privilege level
 - When the guest tries to execute privileged instructions, exception / trap!
 - The VMM can handle it
- Will this work?
 - Thinking about x86, we can immediately see some issues...
 - Example: some unprivileged instructions can read some parts of the "CPU state" (AKA machine status word) without generating exceptions

Advanced Operating Systems

More Formal Definitions: Popek and Goldberg

- Paper from 1974!!!
 - Formal Requirements for Virtualizable Third Generation Architectures
- Provides formal definitions for VMM (the term "hypervisor" is only used in the keywords)
- Uses the formal definitions to determine a set of requirements for easily and efficiently virtualize the CPU
 - If the requirements are satisfied, it is possible to execute guest code in the host intercepting the relevant instructions
- Distinction between sensitive instructions and privileged instructions

Advanced Operating Systems

Privileged and Sensitive Instructions

- Privileged instructions (we already know)
 - Can be executed when the CPU is at high privilege level
 - Generate an exception when the CPU is at low privilege level
- Sensitive instructions (these are the "problematic ones")
 - Change the "CPU configuration" / CPU state
 - Reveal something about the CPU state
- Popek and Goldberg provide formal definitions (for a simplified system: only memory, no interrupts, no paging, ...)

Sensitive Instructions

- These are the instructions relevant when virtualizing the CPU!!!
- Control Sensitive Instructions: change the CPU state
 - In Popek and Goldberg's model, privilege level or accessible memory - memory is the only considered resource
 - In real systems, interrupt table, paging table, ...
- Behavior Sensitive Instructions: effects depend on the CPU state
 - In Popek and Goldberg's model, privilege level or accessible memory
 - In real systems, things are more complex...

Popek & Goldberg Requirements

A VMM can be easily and efficiently implemented if the set of sensitive instructions is a subset of the privileged instructions

- Intuition: all the "problematic" instructions cause an exception if executed with low privilege level
 - Hence a privileged VMM can intercept them by executing the guest as unprivileged!!!
- More formally, instructions executed in user mode either:
 - Generate a result that does not depend on the "CPU state"...
 - ... Or generate an exception!

Real CPUs vs Popek & Goldberg

- Do real CPUs satisfy Popek & Goldberg requirements?
 - Some of them do... Mainly by IBM
- Other CPUs did not initially comply with the virtualization requirements
 - Motorola 68000: unprivileged instruction able to read the whole status register
 - Fixed in 68010
 - ARM: some sensitive unprivileged instructions
 - Intel x86: plenty of sensitive unprivileged instructions
 - MIPS had issue too... Fixed in Release 5 (2012)

Intel x86 vs Popek & Goldberg

- Original x86 architecture: plenty of sensitive unprivileged instructions
 - Mainly related to the accessibility of status flags and to the privilege levels bits in segment registers
- S{GDT, IDT, LDT, MSW}
- PUSHF and POPF
- LAR, LSL, VERR, VERW
- PUSH, and POP with segment registers

Instructions Accessing Special Registers

- GDTR, LDTR and IDTR: registers pointing to descriptor tables (data structures controlling the CPU operation
- SGDT, SLDT and SIDT allow to read the content of these registers
 - Sensitive instructions!
 - A guest OS can use them to know the host descriptor tables...
- Allowed in user mode (ring 3 low privilege level) without raising exceptions!
- SMSW allows to read the machine status word (part of cr0)
 - Sensitive too... And still not privileged!

Advanced Operating Systems

PUSHF and POPF

- Flags register: contains sensitive information, such as the interrupt flag
- PUSHF: pushes the flags register on the stack
 - Can be used to know the state of the interrupt flag
 - Does not generate exceptions...
- POPF: pops the flags register from the stack
 - Could be used to set / reset the interrupt flag???
 - If executed from ring 3, the state of if is not changed, but no exception is generated!!!

Instructions Accessing the Privilege Level

- LAR, LSL, VERR and VERW play with the privilege level of a segment (least significant 2 bits of the segment descriptor)
 - Allow to read the privilege level of a segment
 - Allow to check if a segment can be accessed from current privilege level
 - • •
- Again, no exception is generated
 - A guest OS can easily know the host segments
 - A guest OS kernel can know that it is not running in ring 0

• ...

PUSH / POP with Segment Registers

- PUSH and POP can be used with segment registers
- Segment register: contain a segment descriptor
 - Two rightmost bits: protection level for the segment
 - Can easily leak from host to guest!!!
- Similar issues with segment registers in other instructions
 - STR
 - MOVE
 - CALL FAR/INT FAR
 - • •

movl \$0, %eax pushl %eax popf

- Tries to load "0" in the flags register
- The flags register contains the interrupt flag ⇒ clear the interrupt flag!
 - Clearly not possible at low privilege level (ring 3)
 - The interrupt flag (and other flags) is not affected by POPF at ring 3
- No exception is generated \Rightarrow the VMM cannot know that the guest is trying to clear if

A Dirty Workaround

- Does this mean that VMM / hypervisors could not be implemented on x86?
 - VMWare proved the opposite...
- Notice: Popek and Goldberg say that a VMM cannot be *easily and efficiently* implemented
 - If we accept complications and performance loss, we can work around the issue...
- Idea: replace all the sensitive unprivileged instructions with something that generate an interrupt / exception!!!
 - VMWare & friends used variations of this idea...
 - Possibly patented?

The ARM Architecture

- ARM: RISC CPU (32-bit instructions, 16 registers, ...) with pragmatic design
 - Currently one of the major players in embedded systems
- Many different versions of the ARM core
 - Let's consider ARM v7
- Multiple privilege levels: user (USR), system (SYS), supervisor (SVC), interrupt (IRQ), fast interrupt (FIQ), abort (ABT) and undefined (UND)

ARM vs Popek & Goldberg

- Original ARM: some sensitive unprivileged instructions
 - As for x86, mainly related to accessibility of the CPU state (status flags and other)
- CPU state:
 - Currently Active Processor Status Register (CPSR), saved in SPSR when switching from user mode to a privileged mode
 - Some coprocessors (example: CP15 system coprocessor controlling caches and similar)
 - • •

Example: Accessing the PSR

- CPS modifies the CPSR
 - Similar to x86 flags register: can disable interrupts, etc...
 - Obviously, can be done from a privileged mode only!
- If executed with low privilege level (user mode), does nothing!
 - Does not trap!!!
- So it is control sensitive (can disable interrupts), behaviour sensitive (its behaviour depends on the privilege level) and unprivileged!

ARM Sensitive Unprivileged Instructions

- ARM handling of the PSR → very similar to x86 handling of flags register
 - Unprivileged instructions can read it
 - Access to interrupt flag and other sensible information (behaviour sensitive)
 - Access to the privilege level (that is part of PSR) ← similar to x86 issues with segment registers
 - Unprivileged instructions can try to write it without generating exceptions!
- Looks like ARM "inherited" from x86 some of the issues that make it non-compliant with Popek & Goldberg requirements

Advanced Operating Systems

Virtual Machine Monitors

Virtual Memory

- Popek and Goldberg considered a very simple model of virtual memory
 - Segmented architecture with only one segment
 - If VA > limit, memory fault (exception)
 - Otherwise, PA = VA + base
- Paging can also be supported, if P&G requirements are met and the VMM can intercept page faults
 - The VMM knows when the guest accesses the page table register
 - The VMM knows when the guest causes a page fault
 - The VMM can know when the guest accesses the page table

Advanced Operating Systems

Virtualized Paging

- The guest page table is not the "real" (host) page table
 - The VMM can intercept accesses to the page table register...
- The guest can freely modify its "virtualized page table"
 - Without even knowing that it is not the real page table!
- When the guest tries to use some of the mappings it created, a host page fault is generated!
 - The VMM can handle it adding a proper mapping in the host page table

Example - 1

- 1. The guest sets the page table register (example: cr3) to some value
 - Exception \rightarrow the VMM intercept the write
 - Now the VMM knows where the guest page table is
 - If the guest tries to read the page table register, the read is intercepted by the VMM, that returns this value
 - The host page table is not affected
- 2. The guest modifies its page table mapping address VA_1 into PA_1
 - Nothing happens in the VMM / host

Example - 2

- 3. The guest accesses VA_1
 - VA₁ is not mapped in the "real" page table ⇒ page fault!
- 4. The VMM handles the page fault
 - Look at the guest page table
 - Find mapping for VA_1
 - Create appropriate mapping in the host page table
- 5. The guest access to VA_1 completes without issues
- Technique sometimes known as "shadow paging"

Shadow Paging - 1

- A "shadow page table" is used for converting guest VA into host PA
 - The guest page table is not really used by the MMU!!!
 - Used only by the VMM to update the shadow page table
- The VMM handles page faults
 - If a VA is not mapped in the guest page table, page fault forwarded to the guest
 - Otherwise, used to update the shadow page table
- A guest memory access can result in 2 page faults!!!

Shadow Paging - 2

- The VMM can detect accesses to the guest page table, and update the shadow page table immediately
 - Avoid "lazy behaviour"
 - Can avoid the double page fault...
 - ... At the cost of introducing other page faults!
 - More complex code
- In any case, huge overhead!!!
 - Can we do better?
 - Not without paravirtualization or hardware support!

Hardware Support for Page Table Virtualization

- In non-virtualized CPUs, the MMU translates VAs to PAs
 - Translation performed in hw \rightarrow fast, efficient
 - TLB-like caching tricks to improve performance
- What to do in virtualized CPUs?
 - Additional level of indirection: $VA \rightarrow PA \rightarrow MA$ (Machine Address)
 - VA and PA are guest addresses, MA is a host address
- The MMU uses two page tables: guest page table (VA \rightarrow PA) and host page table (PA \rightarrow MA)
 - Can use TLB-like caches and trickery, etc...

Extended / Nested Page Tables

- Hardware feature provided by the major CPU manufacturers
 - Intel: Extended Page Tables (EPT)
 - AMD: Nested Page Tables (NPT)
 - ARM has a similar thing, too...
- Different naming, small differences, similar concepts
 - The VMM can setup a Nested / Extended page table to convert guest PAs in host MAs
 - The guest can handle its page table (no need to intercept accesses to the guest page table!)
 - The VMM just needs to update its extended page table when a guest tries to access a PA not mapped in MA

Advanced Operating Systems